

REV. : SHEET :

DOC NO.: WM0254-PBOC-014 1.00

10F16

Specification Approval Sheet

Customer Name 客户名称:

Customer Model 客户型号:

Customer P/N 客户编号: WM0254

Product Model 产品型号:

REC P/N 聚和源编号:

853438

Prepared by 制作	Checked by 审核	Approved by 批准	
周信平	蒋红军	张均光	

Customer Approved	Test by 测试	Checked by 审核	Approved by 批准
客户承认			
(Stamp)(盖章)			



DOC NO.: ____ REV. : ____ SHEET : WM0254-PBOC-014 1.00 2OF16

Revision History

Revision	Description	Date	Approval
1.00	New released	2021-3-9	张均光



REV. : SHEET :

DOC NO.: WM0254-PBOC-014 1.00 **30F16**

Contents

1. Scope 概述	P04
2. Product basic information 产品基本信息	P04
3. Battery Outline Drawing 电池外形尺寸图	P05
4. Electrical characteristics 充放电性能	P06
5. Condition adapting characteristics 环境适应性	P07
6. Cell safety performance 电芯安全性能	P08
7. Battery safety performance 电池安全性能	P10
8. Others 其他事项	P10
9. Testing requirements 测试要求	P11
10Electrical Characteristics 电气特性	P11
11. Electric Protect Features 电路保护参数	P12
12Schematic circuit diagram 电路原理图	P13
13. PCB Parts List 保护板 BOM	P13
14. Package 包装图	P14
15 Battery Precautions and Safety Instructions 电池组使用注意事项及安全说明	P15
Customer Inquiry 客户要求	P16



 DOC NO.:
 WM0254-PBOC-014

 REV. :
 1.00

 SHEET :
 40F16

1. Scope

The specification shall be applied to Lithium-ion Polymer (LIP) rechargeable battery pack.

Reference standard

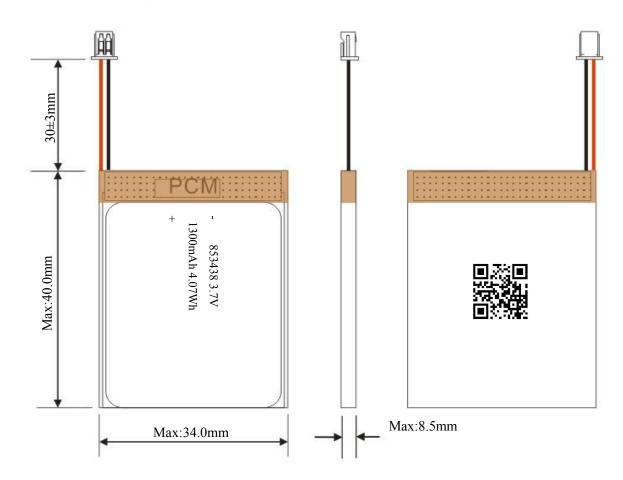
GB/T 18287-2013、IEC/EN61960、UL1642

2. Product basic information

Items	Parameter			
Battery model	853438			
Design scheme	S-8261DAX-M6T1U +ET8205A			
Nominal voltage	3.7V			
Minimum capacity	1300mAh(0.2C discharge 放电)		
Typical capacity	1360mAh(0.2C discharge 放电)		
Charging voltage	4.2V			
Discharging cut-off voltage	3.0V			
Standard charging	0.2 /4.2V			
Max charging	1.0C /4.2V			
Standard discharging	0.2C/3.0V			
Max discharging	1.0C/3.0V			
Weight	Appr: 25.0g			
Shipment voltage	3.90±0.05V			
Battery pack impedance	≤170mΩ			
	0° C~10° C 0.2C max			
Max charge current	10° C~20° C 0.5C max			
	20° C~45° C 1.0C max			
	-20° C~0° C 0.2C max			
Max discharge current	0° C~25° C 0.5C max			
	25° C~60° C 1.0C max			
Operating temperature	Charging: 0°C ~ 45°C			
	Discharging: -20°C ~60°C			
Storage (At 50% SOC andspecified temp,	-10℃~25℃	(12 months, ≥85%)		
recoverablecapacity in % vs time.)	-10°C ~45°C	(6 months, ≥85%)		
	-10°C~55°C	(1 month, ≥90%)		
	20±5℃ is the recommended storage temperature			
Visual Inspection There should not be any remarkable scratches, crack				

	DUCT TICATION	DOC NO REV. SHEET	: _	WM0254-PBOC-014 1.00 50F16
	bolts,cauterization, def on on the surface of the		s, swe	lling , leakage and so

3. Battery Outline Drawing



BOM (Bill of materials)						
NO.	Material Name	Specification	Qty	Remark		
1	cell	853438/1300mAh/3.7V	1	RoHS		
2	Protection board	PCB2236A	1	RoHS		
		Red Wire UL3302#26	1	RoHS		
3	Wire	Black Wire UL3302#26	1	RoHS		
4	Connector	Molex51021-2P	1	RoHS		



DOC NO.: _ REV. : _ SHEET : WM0254-PBOC-014 1.00 6OF16

4. Electrical characteristics

No.	Items	Test Method	Criteria
1	Standard Charge	Charging the cell initially with constant current at 0.2C and then with constant voltage at 4.2V till charge current declines to 0.02C.	N.A
2	Minimal Capacity	The capacity means the discharge capacity of the cell, which is measured with discharge current of 0.2C with 3 0V cut-off voltage after the standard charge	≥1300mAh
3	Charge/Discharge Cycle	The capacity on 0.2C discharge shall be measured after 500 cycles Of 0.2C charge and discharge at $23\pm2^{\circ}$ C.	Capacity≥80%
4	Retention Capability	After full charging, storing the battery 28 days with 20 \pm 5°C condition , and then staying 1 hours with discharge current of 0.2C till 3.0V cut-off voltage.	Capacity≥85%

※ Typical capacity

The capacity means the average discharge capacity of the cell, which is measured with discharge current of 0.2C with 3.0V cut-off voltage after the standard charge at $23\pm2^{\circ}$ Cenvironment temperature, unit: mAh



DOC NO.: ____ REV. : ____ SHEET :

WM0254-PBOC-014 1.00 7OF16

5. Condition adapting characteristics

	1		
No.	Items	Test Method	Criteria
1	Constant temperature and Humidity	After standard charging, put cell into the box that the temperature is 40 ± 2 °C and the humidity ranges between 90~95% for 48hours,then put it at 23 ± 2 °C for 2hours,then discharge with current of 0.2C to the cut-off voltage.	No distortion, no rust, no leakage, no venting, no rupture, no fire, no explosion, the discharge time is not less than 3hrs.
2	High Temperature Performance Test	After full charging ,put the cell into box with high temperature of $55^{\circ}C \pm 2^{\circ}C$ for 2h, then discharge with current of 1.0C to the cut-off voltage.	No distortion, no rupture ,no fire, no smoke or leakage Discharge time≥51min
3	Low Temperature Performance Test	After full charging ,put the cell into box with low temperature of $-10\pm2^{\circ}$ C for 16~24h, then discharge with current of 0.2C to the cut-off voltage.	No distortion, no rupture , no fire, smoke or leakage Discharge time≥3h



DOC NO.: WM0254-PBOC-014 REV. : SHEET :

1.00 80F16

6. Cell safety performance

No.	Items	Test Method	Criteria
1	Cell Overcharge	After discharge to limit voltage, charged at constant current of 3C and constant voltage of 4.6V, While voltage reaches to the max ,if charging continued over 7 hours or temperature is 20% less than the top , close the test .	No explosion and no fire.
2	External Short-circuit Test	Cell terminals are short-circuited to discharged state less than 0.1V or longer time with a resistance of $50m\Omega$ or less. Tests are to be conducted at room temperature.	No explosion and no fire.
3	Over-Dischar ge Test	Cell is discharged at a current of 1C rate for 2.5 hours. (If current stops by safety or passive circuit on the battery, test is finished.).	No explosion and nofire.
4	Crush Test	Crush between two flat plates. Applied force is about 13kN.	No explosion and nofire.
5	Impact Test	Impact between bar (15.8mm diameter) and 9.1Kg falling material (at a height of 6.1cm). Bar is laid across the center of the test sample	No explosion and nofire.
	1	1	·J

			PRODUCT SPECIFICATION	DOC NO.: REV. : SHEET :	WM0254-PBOC-014 1.00 90F16
6	Drop	height once i	standard charging, the cell is to be drop t of 1.2meter onto a thickness of 20mm boa in the positive and negative directions of th ndicular X Y Z axes	ard, dropped	Noleakage, no smoke, nofire , no explosion.
7	Vibration Test	tovibra rate excurs	the fully charged cell to vibration table an ation cycling that the frequency is to be v of1Hz per minute between 10Hz and sion of thevibration is 0.8mm. The cell shal ~100minutes per axis of XYZ axes.	varied at the 55Hz, the	No explosion, no fire. no l eakage.
8	Heating	start, 5±2℃	standard charging, put cell in the baking the temperature of the oven is to be raised per minute to a temperature of 130 ± 2 °C nutes at that temperature	d at a rate of	No explosion and nofire.



DOC NO.: WM0254-PBOC-014 REV. : SHEET :

1.00 10**O**F16

7. Battery safety performance

7. Bat	tery safety per	formance	
1	Overcharge protection	After battery charge finished, then charge the battery for 8 hours with a power which can provide 2 times more than nominal voltage and 2C ₅ A current.	No fire, no explosion. The electrical properties of I
2	Over discharge protection	After the battery is fully charged, discharge at $20\pm5^{\circ}$ C conditions with $0.2C_5A$ until the battery voltage drops to the overdischarge voltage, then discharge with a 30Ω resister for 24 hours.	
3	Shortprotecti on	After the full charging of the battery, please perform the 500 c ycle tests in the following orders: a, Short cut the anode and cathode of the battery b, After the short circuit protection, let the battery stand for on e minute. The total resistance of the external short-circuit is 8 0m $\Omega \pm 20m \Omega$; If the battery is discharged off on the process, pl ease re-charge the battery and repeat the steps of a and b	During the every cycel of t he battery, the function of short-circuit protection of t

8. Others

Any matters that this specification doesn't cover should be conferred between the customer and BE-Power GmbH.



DOC NO.: WM REV. : _____ SHEET :

WM0254-PBOC-014 1.00 110F16

9. Testing requirements

9.1 Battery test environment

Temperature	23±2 ℃	
Relative humidity		60± 20% RH
Atmospheric pressure $ au$		86 \sim 106 KPa

9.2 Measuring instrumentation requirements

Voltage instrumentation requirements: Measuring the voltage meter accuracy no less than 0.5 magnitude

Current instrumentation requirements: Measuring the current meter accuracy no less than 0.5 magnitude

Time instrumentation requirements: Measuring the time meter accuracy no less than 0.1%

Temperature instrumentation requirements: Measuring the temperature meter accuracy no less than 0.5 $\,\,^\circ\!\!\mathbb{C}$

Impedance instrumentation requirements: Measuring impedance should by sinusoidal alternating (1 KHZ) test

10. Electrical Characteristics

10.1 Battery charge/discharge

10.1.1 Full charged definition

With charging voltage 4.2V, current 0.2C continued to charge the battery pack, when charging current drops to 0.02C charging is terminated, shall be full charged.

10.1.2 Full discharged definition

Standard discharge current 0.2 C for continuous discharge, when the voltage drops to discharge cut-off voltage 3.0V discharge is terminated, shall be full discharged.

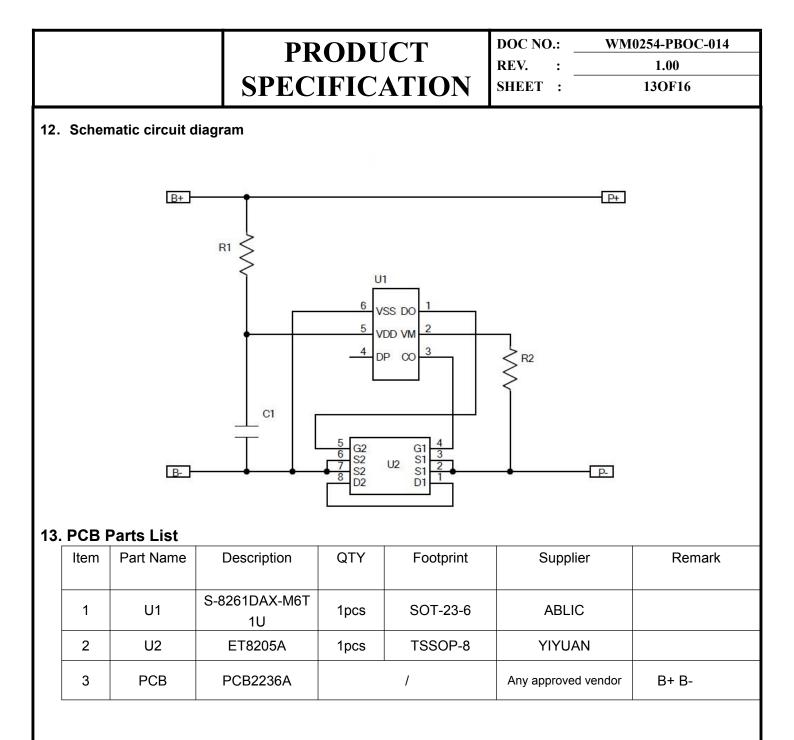


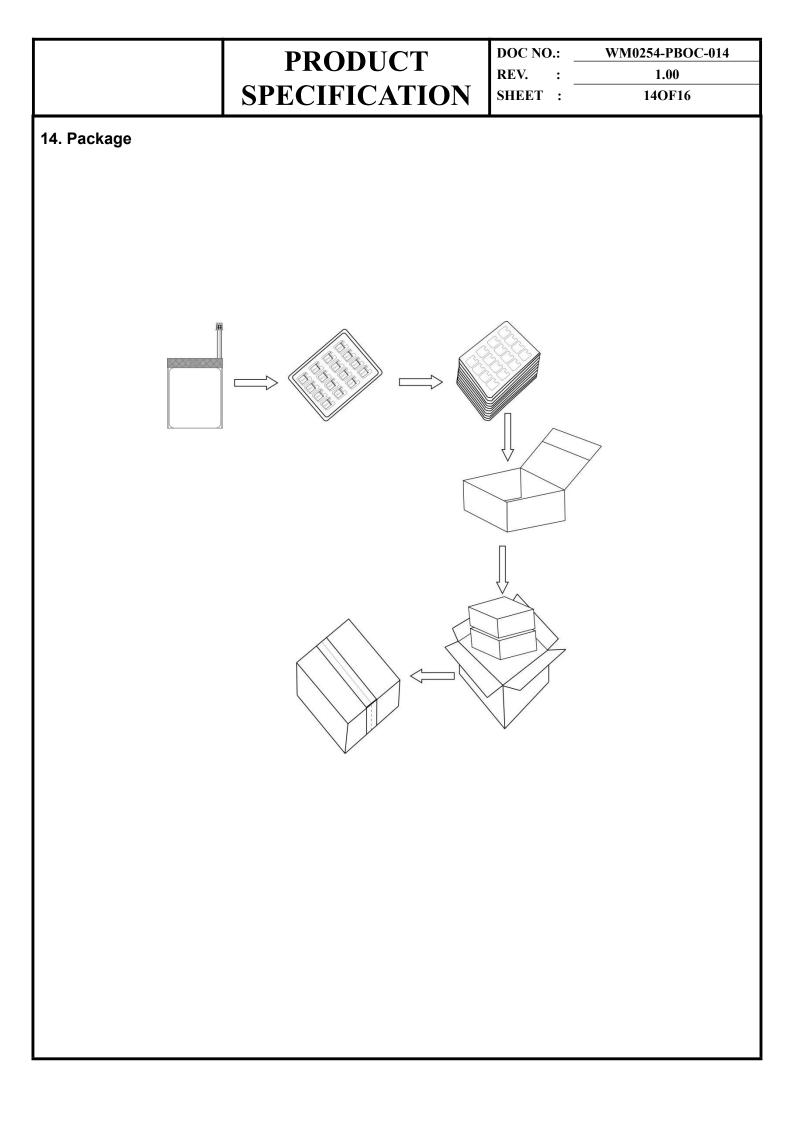
REV. : SHEET :

DOC NO.: WM0254-PBOC-014 1.00 12OF16

11. Electric Protect Features

Item	Syol	Content	Criterion	
	V _{DET1}	Over charge detection voltage	4.28V±0.035V	
Over charge Protection	Tv _{DET1}	Over charge detection delay time	1.3s (MAX)	
	V _{REL1}	Over charge release voltage	$4.08V \pm 0.1V$	
Over discharge protection	V _{DET2}	Over discharge detection voltage	tion voltage $2.8V \pm 0.08V$	
	Tv _{DET2}	Over discharge detection delay time	167ms (MAX)	
	V _{REL2}	Over discharge release voltage	3.0±0.10V	
Over current protection 过	V _{DET3}	Over current detection voltage	$100 \mathrm{Mv} \pm 15 \mathrm{Mv}$	
	I _{DP}	Over current detection current	MIN: 1.5A MAX: 4.5A	
	Tv _{DET3}	Detection delay time	11ms (MAX)	
	/	Release condition	Cut load	
Short protection	/	Detection condition	Exterior short circuit	
	T _{SHORT}	Detection delay time	367µs (MAX)	
	1	Release condition	Cut short circuit	
Interior resistance	R _{DS}	Main loop electrify resistance	B-至 P- R _{DS} ≤70mΩ	
Current consumption 工作消耗	I _{DD}	Current consume in normal operation	MIN: 0.3Ma MAX: 7.0 Ma	
0V Prohibition /allowance		allowance	1	







DOC NO.: WM0254-PBOC-014 REV. 1.00 SHEET :

150F16

15. Battery Precautions and Safety Instructions

Please be sure to take to comply with the specifications and the following precautions to use with batteries, did not follow the specifications for the operation caused any accidents, BE-POwer GmbH will not accept any responsibility.

- Guarantee to keep the battery in good repair in 12 months from the shipment.
- Please use 0.5C current to charge up 60% capacity after the battery placed 3 months.
- Before Use the battery, carefully read the instruction manual and battery labels on the surface.
- Need to use the original battery charger, and should be placed in a dry ventilated place.
- Such as long-term when not in use, the battery charger to charge state half full, remove the battery from the device and separated, to avoid metal contact with the battery, causing short-circuit or damage to the phenomenon.
- In use or during storage, battery found there has been high fever, leakage, odor, distortion and other anomalies, please stop using it immediately and stay away from the battery.
- Do not short-circuit the battery positive and negative, and careful not to allow the battery to moisture, to avoid danger.
- Using, keep away from heat, High pressure place, and do not beat, hit the battery.
- Battery end of life should be immediately removed from the equipment, Please properly handle security of spent batteries, do not put into fire or water.



 DOC NO.:
 WM0254-PBOC-014

 REV.
 :

 SHEET
 :

Customer Inquiry

1. IF clientele ratify specification and showpiece, please sign back specification to BE-Power GmbH in 1 week.

2. The customer is requested to write down your information and contact BE-Power GmbH in advance, if and when the customer needs applications or operating conditions other than those described in this document BE-Power GmbH could design and build such products according to your special request

	Special Request	Criteria
1		
2		
3		
4		
5		
6		

Company Name : Signature : Date: